### *In Focus* **The Case for Owning Midstream Energy**

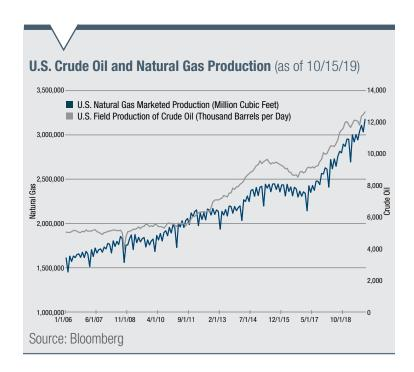


## America is in the middle of an energy revolution

Thanks to American entrepreneurialism, the International Energy Agency expects that the U.S. will soon be the world's biggest natural gas exporter. The American Chemistry Council reports that cheap energy is making us a leader in plastics, and the U.S. Department of Energy (DOE) projects that within a decade we may be a net exporter of crude oil.

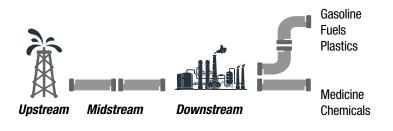
# **Growing Production**

Growing production of crude oil, natural gas and natural gas liquids is increasing the need for new infrastructure to move, process and store this output. This in turn reduces the need for the U.S. to rely on imports to meet its energy needs.



U.S. oil production started to rise in 2008, and the next seven years marked the fastest oil and gas production increase in U.S. history. The U.S. began exporting finished products and even crude oil into the market.

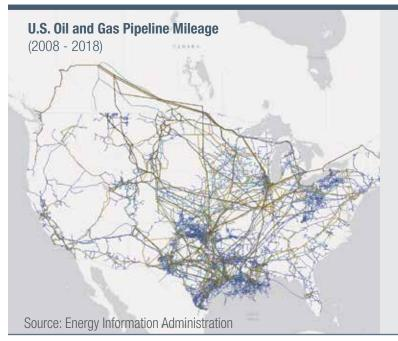
### **3 Stages of Oil and Gas Industry Operations**



- Upstream: extracting oil and natural gas from the ground
- Midstream: processing, storing, transporting and marketing of oil, natural gas and natural gas liquids
- **Downstream:** converting these resources into the fuels and finished products we use in daily life

# **Vast Network of Pipelines**

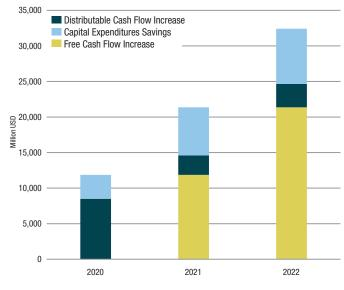
Due to this growth a huge network of pipelines has been built across North America to support midstream activities.

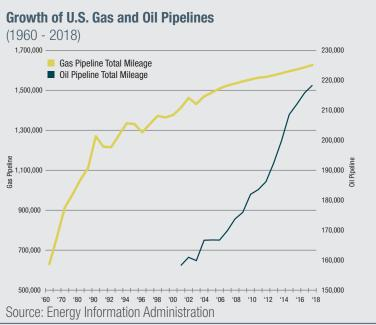


Due to the mature nature of the current pipeline system, capital expenditures are expected to slow which is expected to increase free cash flow for the next three years.

### **Annual Estimated Free Cash Flow**

(as of 12/31/19)

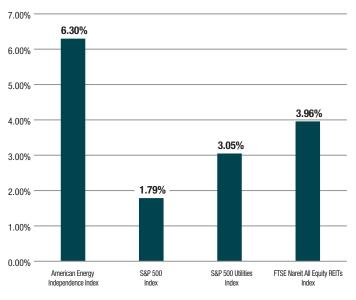




Midstream energy infrastructure companies may generate significant cash flows from long-term contracts supporting high dividend payouts.

### **Dividend Yields (Trailing 12-Months)**

(as of 12/31/19)



**Left Chart Source:** FactSet Consensus Analyst Estimate for the American Energy Independence Index. \*Cumulative change relative to 2018 level Free Cash Flow projected returns are consensus estimates that are derived from data collected by research analysts. This data is not adjusted by FactSet. FactSet aggregates and redistributes estimates data and does not conduct any independent research. Nothing in FactSets service constitutes investment advice or FactSet recommendations of any kind. Estimate data is provided for information purposes only. FactSet has no relationship with creators of estimates that may reasonably be expected to impair its objective presentation of such estimate or recommendation. FactSet redistributes estimates as promptly as reasonably practicable from research providers. **Right Chart Source:** Factset. You can not invest in an index. Dividends are not guaranteed. Speak with your financial advisor today about how to incorporate midstream energy into your portfolio using the Pacer American Energy Independence ETF (USAI).

For more information, visit www.paceretfs.com.

# Before investing you should carefully consider the Fund's investment objectives, risks, charges, and expenses. This and other information is in the prospectus. A copy may be obtained by visiting www.paceretfs.com or calling 1-877-337-0500. Please read the prospectus carefully before investing.

An investment in the Funds is subject to investment risk, including the possible loss of principal. Pacer ETF shares may be bought and sold on an exchange through a brokerage account. Brokerage commissions and ETF expenses will reduce investment returns. There can be no assurance that an active trading market for ETF shares will be developed or maintained. The risks associated with this fund are detailed in the prospectus and could include factors such as concentration risk, currency exchange rate risk, energy infrastructure industry risk, ETF risks, equity market risk, foreign securities risk, geographic investment risk, MLP risk, new fund risk, non-diversification risk, passive investment risk, small and mid-sized company stock risk, tax risk, and tracking error risk and/or special risks of exchange traded funds.

The American Energy Independence Index is a trademark of SL Advisors, LLC and has been licensed for use by Pacer Advisors, Inc. The Pacer American Energy Independence ETF is not sponsored, endorsed, sold or promoted by SL Advisors, LLC and SL Advisors, LLC makes no representation or warranty regarding the advisability of investing in this Pacer American Energy Independence ETF.

The American Energy Independence Index is the property of SL Advisors, LLC which has contracted with S&P Opco, LLC (a subsidiary of S&P Dow Jones Indices LLC) to calculate and maintain the Index. The Index is not sponsored by S&P Dow Jones Indices or its affiliates or its third party licensors (collectively, "S&P Dow Jones Indices"). S&P Dow Jones Indices will not be liable for any errors or omissions in calculating the Index. "Calculated by S&P Dow Jones Indices" and the related stylized mark(s) are service marks of S&P Dow Jones Indices and have been licensed for use by SL Advisors, LLC. S&P® is a registered trademark of Standard & Poor's Financial Services LLC ("SPFS"), and Dow Jones<sup>®</sup> is a registered trademark of Dow Jones Trademark Holdings LLC ("Dow Jones").

This document does not take into account any investor's particular investment objectives, strategies, tax status, or investment horizon. Please consult with your financial advisor and tax advisor before investing.

The strategies discussed are for educational purposes and are not a recommendation, offer or solicitation to buy or sell any securities or to adopt any investment strategy. There is no guarantee that any strategy will be effective.

**Capital Expenditures:** funds used by a company to acquire, upgrade, and maintain physical assets. **Distributable Cash Flow:** the cash generated by the business operations before accounting for capital expenditures. **Dividend Yield**: the company's annual dividend divided by its share price. Dividends are not guaranteed. **Free Cash Flow:** A company's distributable cash flow minus capital expenditures.

© 2020, Pacer Financial, Inc., All rights reserved.

Distributor: Pacer Financial, Inc., member FINRA, SIPC, an affiliate of Pacer Advisors, Inc.

#### NOT FDIC INSURED | MAY LOSE VALUE | NOT BANK GUARANTEED

PCR191216\_MSE

12/31/19

